

District Health Assessment for Multiple District 1 through July 2021

CAVERNATION OF THE PROPERTY OF	MAL				Clubs							Mem	bership)			Member	Strength		Cancella	tion	Rej	ports	Finance	Le	adersh	ip
District Name of		Active Clubs	Clubs in Status Quo	Clubs	% Status Quo Clubs n Financial Suspension	Clubs	Clubs	Net		Members	Current Total Members Count	YTD Add	YTD (Drop A	includes ctive and	YTD NetGrowth% (includes Active and Status Quo)	Months Ago	Average Member Count Per Club	% of Clubs with less than 20 members	Cancelle Club	d Lost Due to	% of Clubs Cancelled for Non-Financia I	% No MMR in 3 Months	% No Officer Report in 12 months	% of Clubs with balance 90+ days	Number of Zone Chairs Recorded	of	
1 A		71	1	72	100%	0	0	0	1671	1	1672	10	9	1	0.06%	1,679	24	51%	0	0	0%	28%	11%	4%	14	6	
1 BK		60	1	61	100%	0	0	0	1757	4	1761	14	13	1	0.06%	1,831	29	41%	0	0	0%	23%	5%	2%	8	0	
1 CN	T(24)	33	0	33	0%	0	0	0	979	0	979	4	8	-4	-0.41%	956	30	30%	0	0	0%	30%	18%	3%	1	0 2	nd VDG,GST
1 CS	T(24)	24	3	27	100%	0	0	0	571	36	607	4	14	-10	-1.62%	650	24	52%	0	0	0%	33%	22%	11%	0	v	st VDG,2nd DG,GLT,GM
1 D		50	0	50	0%	0	0	0	1532	0	1532	14	14	0	0.00%	1,597	31	24%	0	0	0%	22%	12%	0%	0	-	SST nd VDG,GST
1 F	T(24)	31	0	31	0%	0	0	0	849	0	849	6	7	-1	-0.12%	891	27	32%	0	0	0%	10%	10%	0%	2	1	
1 G	T(24)	36	1	37	100%	0	0	0	785	4	789	3	5	-2	-0.25%	837	22	51%	0	0	0%	19%	3%	3%	0	V	st VDG,2nd DG,GLT,GM
1 H	T(24)	37	2	39	100%	0	0	0	920	29	949	7	8	-1	-0.11%	944	25	49%	0	0	0%	28%	26%	5%	0	,	SST MT,GST
1 J		57	0	57	0%	0	0	0	2067	0	2067	23	11	12	0.58%	2,103	36	26%	0	0	0%	28%	21%	2%	8	1	
1 M		56	0	56	0%	0	1	-1	1375	0	1375	9	15	-6	-0.43%	1,434	25	45%	36	0	100%	0%	0%	0%	9	0	
		455	8	463	100%	0	1	-1	12506	74	12580	94	104	-10	-0.08%	12,922	28	40%	36	0	100%	22%	12%	3%	42	8	

District Health Assessment for Multiple District 2 through July 2021

TO THE REAL PROPERTY.	RNATIONAL				Clubs							Memi	bership			Member	r Strength	1	Cancella	tion	Rej	oorts	Finance	Le	adership
	Status/ ct Number e of Months in Status *	Active Clubs	Clubs in Status Quo	Clubs	% Status Quo Clubs in Financial Suspension	Clubs	Cancelled Clubs	Net	Members In Active	Members	Total	YTD Add	YTD (includ Drop Active a	vth NetGrowth es (includes	Months d Ago		% of Clubs with less than 20 members	Cancelle Club	ed Lost Due to	% of Clubs Cancelled for Non-Financia I	% No MMR in 3 Months	% No Officer Report in 12 months	% of Clubs with balance 90+ days	Number of Zone Chairs Recorded	Number District of Officers Region Vacancies Chairs ** Recorded
2 T1	T(24)	32	2	34	100%	0	0	0	1068	42	1110	7	6	1 0.09%	1,020	33	44%	0	0	0%	29%	24%	9%	0	0 GLT,GMT,GST
2 T2	T(24)	38	0	38	0%	0	0	0	1105	0	1105	10	9	1 0.09%	1,128	29	53%	0	0	0%	34%	24%	8%	0	0 2nd VDG,GLT,GMT ,GST
2 T3	T(24)	33	1	34	100%	0	0	0	695	12	707	12	13	-1 -0.14%	681	21	68%	0	0	0%	29%	21%	9%	6	2 2nd VDG
2 E1	T(24)	40	0	40	0%	0	0	0	944	0	944	18	5	13 1.40%	934	24	55%	0	0	0%	18%	8%	3%	11	0
2 E2		59	0	59	0%	0	0	0	1614	0	1614	25	36	-11 -0.68%	1,753	27	51%	0	0	0%	17%	12%	2%	9	0
2 X1		58	0	58	0%	0	0	0	1732	0	1732	36	15	21 1.23%	1,723	30	45%	0	0	0%	0%	3%	2%	11	2
2 X2	T(24)	39	0	39	0%	0	0	0	962	0	962	12	11	1 0.10%	971	25	46%	0	0	0%	21%	0%	8%	8	0
2 X3		48	1	49	100%	0	0	0	1330	13	1343	19	24	-5 -0.37%	1,397	28	45%	0	0	0%	6%	2%	6%	6	0 2nd VDG,GLT
2 A1	T(22)	38	2	40	100%	0	0	0	1041	29	1070	117	14 1	03 10.65%	1,122	27	53%	0	0	0%	18%	23%	10%	11	0 2nd VDG,GLT,GMT
2 A2		63	0	63	0%	0	0	0	1496	0	1496	10	7	3 0.20%	1,605	24	49%	0	0	0%	35%	29%	2%	9	2 2nd VDG
2 A3	T(24)	54	1	55	100%	0	0	0	1131	13	1144	8	23	-1.29%	1,173	21	60%	0	0	0%	0%	2%	4%	13	3
2 S1		45	2	47	100%	0	0	0	1487	58	1545	33	14	19 1.25%	1,620	33	47%	0	0	0%	23%	9%	6%	5	0
2 S2		52	2	54	100%	0	0	0	1397	5	1402	24	19	5 0.36%	1,518	27	54%	0	0	0%	11%	2%	9%	6	2
2 S3		51	0	51	0%	1	0	1	1798	0	1798	35	28	7 0.39%	1,751	35	37%	0	0	0%	0%	2%	2%	9	0
2 S4		66	1	67	100%	0	1	-1	1823	8	1831	37	48	-11 -0.60%	1,858	28	45%	54	0	100%	9%	4%	3%	12	3
2 S5		58	0	58	0%	0	1	-1	2287	0	2287	34	35	-1 -0.04%	2,310	39	24%	33	0	100%	16%	16%	9%	10	0
		774	12	786	100%	1	2	-1	21910	180	22090	437	307 1	30 0.59%	22,564	29	48%	43	0	100%	16%	11%	5%	126	14 /2021 8:23:13AM

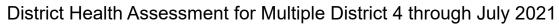
Copyright 2021 LCI, Inc.

Printed On 8/6/2021 8:23:13AM MBR0085_DistrictHealthAssessment.rpt



District Health Assessment for Multiple District 2 through July 2021

AVIERNIA.	TONAL				Clubs							Meml	bership				Member	Strength		Cancella	tion	Rep	orts	Finance	Le	eaders	hip
Name	Status/ Number of Months in Status *	Active Clubs	Clubs in Status Quo	Clubs	% Status Quo Clubs in Financia Suspension	Clubs	Cancelled Clubs	Net	Current Members In Active Clubs		Current Total Members Count	YTD Add	Ne YTD (ii Drop Ac	ncludes tive and	YTD NetGrowth% (includes Active and Status Quo)	Months Ago	Average Member Count Per Club	% of Clubs with less than 20 members	Cancelle Club	ed Lost Due to	% of Clubs Cancelled for Non-Financia I	% No MMR in 3 Months	% No Officer Report in 12 months	% of Clubs with balance 90+ days	Number of Zone Chairs Recorded	Numb of Regio Chai Recore	Officers on Vacancies rs **
3 E	T(24)	41	1	42	2 100%	0	0	0	935	7	942	5	4	1	0.11%	1,004	23	50%	0	0	0%	26%	10%	2%	5	-	1st VDG,2nd VDG,GLT,GMT ,GST
3 NW	T(23)	45	0	45	5 0%	0	0	0	1101	0	1101	10	25	-15	-1.34%	1,201	24	51%	0	0	0%	38%	31%	0%	0	-	2nd VDG,GLT,GMT ,GST
3 SW	T(10)	55	1	56	100%	0	0	0	1136	16	1152	7	10	-3	-0.26%	1,230	21	59%	0	0	0%	45%	48%	5%	2	0	2nd VDG,GST
		141	2	143	100%	0	0	0	3172	23	3195	22	39	-17	-0.53%	3,435	23	54%	0	0	0%	37%	31%	3%	7	1	



MIERNIS	TIONAL				Clubs							Memb	pership				Member	Strength		Cancella	tion	Re	ports	Finance	Le	adership	ρ
Name	Status/ Number of Months in Status *	Active Clubs		Clubs	% Status Quo Clubs n Financial uspension	Clubs		Net	Members In Active	Members	Current Total Members Count		YTD (included) Drop Active	owth N des and	YTD etGrowth% (includes Active and tatus Quo)	Member Count 12 Months Ago	Average Member Count Per Club	% of Clubs with less than 20 members	Cancelle Club	e Members ed Lost Due to Cancelled Clubs	% of Clubs Cancelled for Non-Financia I	% No MMR in 3 Months	% No Officer Report in 12 months	% of Clubs with balance 90+ days	Number of Zone Chairs Recorded	of	District Officers Vacancies **
4 C1	T(24)	41	1	42	100%	0	0	0	943	1	944	15	21	-6	-0.63%	966	23	52%	0	0	0%	7%	0%	5%	13	4 2nd	d VDG
4 C2	T(2)	50	1	51	100%	0	1	-1	1247	0	1247	31	18	13	1.05%	1,279	25	57%	90	0	100%	8%	2%	6%	11	6 GN	/IT,GST
4 C3	T(24)	43	0	43	0%	0	0	0	1077	0	1077	8	12	-4	-0.37%	997	25	40%	0	0	0%	0%	0%	0%	8	4	
4 C4		55	0	55	0%	1	0	1	1656	0	1656	130	10	120	7.81%	1,482	30	36%	0	0	0%	0%	0%	0%	12	7	
4 C5		50	0	50	0%	0	0	0	1264	0	1264	17	8	9	0.72%	1,321	25	48%	0	0	0%	0%	0%	6%	8	4	
4 C6	T(24)	43	1	44	100%	0	0	0	994	18	1012	21	15	6	0.60%	1,004	23	48%	0	0	0%	14%	0%	9%	8	4	
4 A1		52	1	53	100%	0	1	-1	1821	13	1834	42	30	12	0.66%	1,847	35	28%	10	0	100%	8%	0%	2%	11	4	
4 A2		59	2	61	100%	0	0	0	1690	14	1704	11	10	1	0.06%	1,739	29	34%	0	0	0%	15%	11%	3%	11	4	
4 A3	T(24)	31	1	32	100%	0	0	0	1021	17	1038	9	13	-4	-0.38%	1,098	33	34%	0	0	0%	13%	9%	9%	6	4 1st VD	t VDG,2nd DG
4 L1	T(24)	29	1	30	100%	0	1	-1	466	0	466	9	10	-1	-0.21%	559	16	67%	38	0	100%	13%	17%	7%	7	4 1st VD	t VDG,2nd DG
4 L2		50	2	52	100%	1	0	1	1351	25	1376	97	34	63	4.80%	1,307	27	44%	0	0	0%	12%	19%	8%	11	4	
4 L3	T(16)	54	4	58	100%	0	0	0	1031	54	1085	5	12	-7	-0.64%	1,181	19	59%	0	0	0%	33%	16%	10%	9	3	
4 L4	T(24)	33	0	33	0%	0	0	0	1072	0	1072	42	51	-9	-0.83%	1,192	32	39%	0	0	0%	12%	0%	0%	6	0	
4 L5	T(24)	40	0	40	0%	0	0	0	838	0	838	8	11	-3	-0.36%	832	21	60%	0	0	0%	18%	8%	8%	7	4 2nd	d VDG
4 L6		55	0	55	0%	1	1	0	1262	0	1262	90	31	59	4.90%	1,115	23	55%	10	0	100%	5%	7%	0%	10	5	
		685	14	699	100%	3	4	-1	17733	142	17875	535	286	249	1.41%	17,919	26	46%	37	0	100%	10%	6%	5%	138	61	



District Health Assessment for Multiple District 4 through July 2021

CATERNIA	TIONAL				Clubs							Meml	bership				Member	Strength		Cancella	tion	Rej	orts	Finance	Le	eadership
Name	Status/ Number of Months in Status *	Active Clubs	Clubs in Status Quo		% Status Quo Clubs in Financial Suspension	Clubs		Net	Current Members In Active Clubs	Members	Current Total Members Count		YTD NetGrov YTD (include Drop Active a Status Q	wth NetG les (inc and Act	cludes ive and	Member Count 12 Months Ago	Average Member Count Per Club	% of Clubs with less than 20 members	Cancelle Club	d Lost Due to	% of Clubs Cancelled for Non-Financia I	% No MMR in 3 Months	% No Officer Report in 12 months	% of Clubs with balance 90+ days	Number of Zone Chairs Recorded	Number District of Officers Region Vacancies Chairs ** Recorded
5M 1		52	0	52	2 0%	0	0	0	1703	0	1703	13	8	5 0	0.29%	1,711	33	21%	0	0	0%	27%	21%	2%	5	0
5M 2		66	0	66	6 0%	0	0	0	2195	0	2195	24	22	2 0	0.09%	2,302	33	26%	0	0	0%	8%	0%	0%	8	0
5M 3	T(24)	36	0	36	0%	0	0	0	1025	0	1025	6	7	-1 -0	0.10%	1,082	28	31%	0	0	0%	33%	0%	0%	0	0 1st VDG,2nd VDG
5M 4		54	0	54	0%	0	0	0	1465	0	1465	11	15	-4 -0).27%	1,479	27	31%	0	0	0%	28%	20%	2%	4	0 2nd VDG
5M 5		40	0	40	0%	0	0	0	1329	0	1329	13	7	6 0	0.45%	1,312	33	33%	0	0	0%	10%	0%	8%	7	0
5M 6	T(5)	35	0	35	0%	0	1	-1	1241	0	1241	19	10	9 0).73%	1,275	35	31%	103	0	100%	3%	0%	0%	5	1 2nd VDG
5M 7		52	0	52	2 0%	0	0	0	1717	0	1717	26	19	7 0).41%	1,798	33	21%	0	0	0%	19%	12%	0%	4	0
5M 8		70	0	70	0%	0	2	-2	2747	0	2747	22	22	0 0	0.00%	2,869	39	10%	16	0	100%	9%	6%	0%	7	0 1st VDG
5M 9		63	0	63	0%	0	1	-1	2012	0	2012	17	28	-11 -0).54%	2,002	32	24%	50	0	100%	8%	0%	0%	7	0
5M 10	T(19)	26	1	27	100%	0	0	0	755	7	762	0	8	-8 -1	1.04%	794	29	41%	0	0	0%	26%	26%	7%	8	3 2nd VDG
5M 11		46	0	46	6 0%	0	0	0	1308	0	1308	8	5	3 0	0.23%	1,336	28	26%	0	0	0%	17%	2%	2%	7	0 2nd VDG
		540	1	541	100%	0	4	-4	17497	7 7	17504	159	151	8 0).05%	17,960	32	25%	46	0	100%	16%	7%	1%	62	4



District Health Assessment for Multiple District 5 through July 2021

TATERI	ATIONAL				Clubs							Meml	bership				Member	Strength	Cancel	ation	Rep	orts	Finance	Le	eadership
	Status/ t Number of Months in Status *	Active Clubs	Clubs in Status Quo		% Status Quo Clubs in Financia Suspension	Clubs	Cancelled Clubs	Net	Members In Active Clubs	Current Members In Status Quo Clubs	Current Total Members Count	YTD Add	Nete YTD (inc Drop Acti	cludes ive and	YTD NetGrowth% (includes Active and Status Quo)	Months Ago	Average Member Count Per Club	% of Clubs with less than 20 members	Average Member Cancelled Lost Club Due to Age Cancelle Clubs	Cancelled for	% No MMR in 3 Months	% No Officer Report in 12 months	% of Clubs with balance 90+ days	Number of Zone Chairs Recorded	Number District of Officers Region Vacancies Chairs ** Recorded
5 NE	T(24)	52	0	52	0%	0	0	0	1151	0	1151	6	7	-1	-0.09%	1,173	22	46%	0 0	0%	37%	0%	0%	7	0 2nd VDG
5 NW	T(24)	43	0	43	0%	0	0	0	1104	. 0	1104	9	20	-11	-0.99%	1,091	26	47%	0 0	0%	9%	7%	0%	5	2
5 SE	T(24)	40	1	41	100%	0	0	0	1017	43	1060	13	10	3	0.28%	1,097	25	39%	0 0	0%	24%	20%	5%	7	0
5 SW	T(24)	31	0	31	0%	0	0	0	672	2 0	672	0	1	-1	-0.15%	711	22	52%	0 (0%	35%	3%	0%	0	0 2nd VDG,GLT,GMT
		166	1	167	100%	0	0	0	3944	4 43	3987	28	38	-10	-0.25%	4,072	24	46%	0 0	0%	26%	7%	1%	19	2



District Health Assessment for Multiple District 6 through July 2021

On	RWATIONAL				Clubs							Meml	pership				Member	Strength	1	Cancella	tion	Rej	oorts	Finance	Le	eadership
	Status/ ct Number e of Months in Status *	Active Clubs	Clubs in Status Quo		% Status Quo Clubs n Financia Suspension	Clubs	Cancelled Clubs	Net	Current Members In Active Clubs		Current Total Members Count	YTD Add	Net C YTD (inc Drop Activ	ludes ve and	YTD NetGrowth% (includes Active and Status Quo)	Months Ago	Average Member Count Per Club	% of Clubs with less than 20 members		ed Lost Due to	% of Clubs Cancelled for Non-Financia I	% No MMR in 3 Months	% No Officer Report in 12 months	% of Clubs with balance 90+ days	Number of Zone Chairs Recorded	Number District of Officers Region Vacancies Chairs ** Recorded
6 NE	T(24)	36	0	36	0%	0	5	-5	843	0	843	3	3	0	0.00%	917	23	53%	59	0	100%	47%	36%	17%	0	2 GLT,GMT,GST
6 C	T(24)	26	0	26	0%	0	2	-2	517	0	517	0	9	-9	-1.71%	571	20	77%	19	0	100%	27%	0%	0%	2	0
6 SE	T(24)	24	0	24	0%	0	0	0	541	0	541	4	3	1	0.19%	585	23	46%	0	0	0%	25%	21%	0%	0	0 DG,1st VDG,2nd VDG,GLT,GMT ,GST
6 W	T(24)	28	0	28	0%	0	0	0	714	0	714	7	3	4	0.56%	772	26	50%	0	0	0%	0%	0%	0%	8	4 2nd VDG
		114	0	114	0%	0	7	-7	2615	0	2615	14	18	-4	-0.15%	2,845	23	56%	47	0	100%	26%	16%	5%	10	6



District Health Assessment for Multiple District 7 through July 2021

To the second	TERNATIONAL				Clubs							Memb	pership				Member	Strength	Cancella	ition	Re	ports	Finance	Le	eadership
	Status/ rict Number ne of Months in Status *	Active Clubs	Clubs in Status Quo	Clubs	% Status Quo Clubs In Financia Suspension	Clubs	Cancelled Clubs	Net	Members In Active Clubs	Members	Current Total Members Count	YTD Add	YTD (inclu Drop Active	owth Nudes and	YTD NetGrowth% (includes Active and Status Quo)	Member Count 12 Months Ago		% of Clubs with less than 20 members	Average Members Cancelled Lost Club Due to Age Cancelled Clubs	% of Clubs Cancelled for Non-Financia I	% No MMR in 3 Months	% No Officer Report in 12 months	% of Clubs with balance 90+ days	Number of Zone Chairs Recorded	Number District of Officers Region Vacancies Chairs ** Recorded
7 L	T(24)	26	0	26	0%	0	0	0	658	0	658	4	5	-1	-0.15%	735	25	46%	0 0	0%	23%	0%	0%	5	0 2nd VDG
71	T(24)	31	0	31	0%	0	0	0	637	0	637	7	3	4	0.63%	709	21	58%	0 0	0%	19%	0%	3%	8	0
70	T(24)	26	0	26	0%	0	0	0	569	0	569	7	6	1	0.18%	599	22	65%	0 0	0%	38%	15%	4%	5	0 2nd VDG
7 N	T(24)	27	1	28	100%	0	0	0	517	9	526	4	6	-2	-0.38%	586	19	50%	0 0	0%	39%	0%	7%	7	0
		110	1	111	100%	0	0	0	2381	9	2390	22	20	2	0.08%	2,629	22	55%	0 0	0%	30%	4%	4%	25	0



District Health Assessment for Multiple District 8 through July 2021

4	ANTERNATIONAL PROPERTY OF THE				Clubs							Mem	bership)			Member	Strength		Cancella	tion	Rej	oorts	Finance	Le	aders	ship
	Status/ strict Number ame of Months in Status *	Active Clubs	Clubs in Status Quo		% Status Quo Clubs in Financia Suspension	Clubs I	Cancelled Clubs	Net	Members In Active Clubs		Current Total Members Count		YTD (i Drop A	includes ctive and	YTD NetGrowth% (includes Active and Status Quo)	Months Ago	Average Member Count Per Club	% of Clubs with less than 20 members		e Members ed Lost Due to Cancelled Clubs	% of Clubs Cancelled for Non-Financia I	% No MMR in 3 Months	% No Officer Report in 12 months	% of Clubs with balance 90+ days	Number of Zone Chairs Recorded	Num of Reg Cha Reco	f Officers ion Vacancies irs **
8 1	- T(24)	21	0	21	0%	0	0	0	667	0	667	7	3	4	0.60%	725	32	38%	0	0	0%	19%	0%	0%	2	2	1st VDG,GLT,GMT ,GST
8 1	T(24)	22	1	23	100%	0	0	0	465	12	477	0	2	-2	-0.42%	512	21	61%	0	0	0%	30%	26%	4%	0	0	1st VDG,2nd VDG,GLT,GMT ,GST
8 (T(24)	22	0	22	0%	0	0	0	558	0	558	2	2	0	0.00%	584	25	41%	0	0	0%	64%	36%	14%	2	0	2nd VDG
8 1	N T(24)	35	0	35	0%	0	0	0	846	0	846	2	10	-8	-0.94%	904	24	54%	0	0	0%	34%	31%	3%	8	2	2nd VDG
8 8	T(24)	35	1	36	100%	0	0	0	946	10	956	13	12	1	0.10%	943	27	36%	0	0	0%	22%	0%	6%	4	0	
	_	135	2	137	100%	0	0	0	3482	22	3504	24	29	-5	-0.14%	3,668	26	46%	0	0	0%	33%	18%	5%	16	4	



District Health Assessment for Multiple District 9 through July 2021

INTERN	ATIONAL				Clubs							Mem	bershi	ip			Member	Strength	1	Cancella	tion	Rej	ports	Finance	Le	eaders	ship
	Status/ t Number of Months in Status *	Active Clubs	Clubs in Status Quo		% Status Quo Clubs in Financia Suspensior	Clubs	Cancelled Clubs	Net	Current Members In Active Clubs	Members	Current Total Members Count	YTD Add	YTD Drop	(includes Active and	YTD NetGrowth% (includes Active and Status Quo)	Member Count 12 Months Ago	Average Member Count Per Club	% of Clubs with less than 20 members	Cancelle Club	d Lost Due to	% of Clubs Cancelled for Non-Financia I	% No MMR in 3 Months	% No Officer Report in 12 months	% of Clubs with balance 90+ days	Number of Zone Chairs Recorded	of	ion Vacancies irs **
9 EC	T(3)	42	0	42	0%	0	1	-1	1204	0	1204	5	15	-10	-0.82%	1,306	29	31%	1	0	100%	14%	0%	2%	6	0	2nd VDG
9 MC	T(24)	42	0	42	0%	0	0	0	893	0	893	8	7	1	0.11%	950	21	52%	0	0	0%	29%	2%	2%	7	0	
9 NC	T(24)	39	0	39	0%	0	0	0	862	0	862	4	6	-2	-0.23%	935	22	56%	0	0	0%	36%	26%	3%	0	0	2nd VDG,GLT,GMT ,GST
9 NE	T(2)	41	1	42	100%	0	3	-3	1201	27	1228	19	20	-1	-0.08%	1,315	29	43%	43	11	100%	12%	2%	2%	10	3	,651
9 NW	T(24)	32	0	32	0%	0	3	-3	645	0	645	4	40	-36	-5.29%	744	20	50%	66	36	100%	41%	22%	3%	0	0	DG,1st VDG,2nd VDG,GLT,GMT ,GST
9 SE	T(24)	46	0	46	0%	0	0	0	921	0	921	5	10	-5	-0.54%	995	20	59%	0	0	0%	20%	0%	0%	5	0	,
9 SW		52	0	52	0%	1	0	1	1306	0	1306	30	29	1	0.08%	1,304	25	52%	0	0	0%	15%	2%	4%	10	2	
		294	1	295	100%	1	7	-6	7032	27	7059	75	127	-52	-0.73%	7,549	24	49%	47	47	100%	23%	7%	2%	38	5	



District Health Assessment for Multiple District 11 through July 2021

INTERNATI	MAL				Clubs							Mem	bership)			Member	Strength		Cancellat	tion	Rep	orts	Finance	Le	eadership
	Status/ Number of Months n Status *	Active Clubs	Clubs in Status Quo			Clubs	Cancelled Clubs	Net	Current Members In Active Clubs	Members	Current Total Members Count	YTD Add	YTD (Drop A	includes ctive and	YTD NetGrowth% (includes Active and Status Quo)	Months Ago		% of Clubs with less than 20 members	Cancelle Club	Due to	% of Clubs Cancelled for Non-Financia I	% No MMR in 3 Months	% No Officer Report in 12 months	% of Clubs with balance 90+ days	Number of Zone Chairs Recorded	Number District of Officers Region Vacancies Chairs ** Recorded
11 A1	T(24)	35	1	36	100%	0	0	0	713	20	733	5	5	0	0.00%	730	20	61%	0	0	0%	11%	0%	6%	8	3
11 A2		38	0	38	0%	0	0	0	1346	0	1346	10	2	8	0.60%	1,304	35	29%	0	0	0%	13%	11%	0%	6	3
11 B1	T(24)	44	0	44	0%	0	0	0	981	0	981	11	16	-5	-0.51%	1,078	22	52%	0	0	0%	25%	20%	0%	7	0 1st VDG,2nd VDG
11 B2	T(24)	35	0	35	0%	0	0	0	871	0	871	16	6	10	1.16%	912	25	40%	0	0	0%	26%	14%	0%	4	0 2nd VDG
11 C1	T(24)	29	0	29	0%	0	0	0	722	0	722	30	2	28	4.03%	731	25	59%	0	0	0%	0%	0%	0%	5	0 2nd VDG,GLT,GMT
11 C2	T(24)	37	0	37	0%	0	0	0	847	0	847	6	5	1	0.12%	833	23	49%	0	0	0%	27%	5%	0%	6	,GST 1 2nd VDG
11 D1	T(24)	38	0	38	0%	0	0	0	1063	0	1063	12	7	5	0.47%	1,133	28	45%	0	0	0%	18%	5%	3%	6	2
11 D2		48	0	48	0%	0	0	0	1312	0	1312	13	6	7	0.54%	1,262	27	38%	0	0	0%	15%	4%	2%	6	3
11 E1	T(24)	36	2	38	100%	0	0	0	904	27	931	7	1	6	0.65%	942	25	47%	0	0	0%	18%	24%	8%	0	0 1st VDG,2nd VDG,GLT,GMT
11 E2	T(24)	28	0	28	0%	0	0	0	708	0	708	6	8	-2	-0.28%	734	25	54%	0	0	0%	7%	7%	0%	1	,GST 0 2nd VDG,GMT
		368	3	371	100%	0	0	0	9467	7 47	9514	116	58	58	0.61%	9,659	26	47%	0	0	0%	17%	9%	2%	49	12



District Health Assessment for Multiple District 12 through July 2021

	WERHATIONAL TO THE PROPERTY OF	Clubs										Meml	bership				Member	Strength		Cancella	tion	Rej	oorts	Finance	Le	eadershi	ip
	Status/ District Number Name of Months in Status *	Active Clubs	Clubs in Status Quo	i	% Status Quo Clubs n Financia Suspension	Clubs	Cancelled Clubs	Net	Current (Members N In Active II Clubs		Current Total Members Count		YTD (in	ncludes ctive and	YTD NetGrowth% (includes Active and Status Quo)	Months Ago		% of Clubs with less than 20 members	Cancelle Club	d Lost Due to	% of Clubs Cancelled for Non-Financia I	% No MMR in 3 Months	% No Officer Report in 12 months	% of Clubs with balance 90+ days	Number of Zone Chairs Recorded	Number of Region Chairs Recorde	Officers Vacancies
1	2 L T(24)	35	0	35	0%	0	0	0	688	0	688	7	13	-6	-0.86%	724	20	57%	0	0	0%	23%	0%	0%	9	0	
1	2 I T(24)	36	0	36	0%	0	0	0	860	0	860	13	8	5	0.58%	901	24	53%	0	0	0%	22%	17%	3%	8	0	
1	2 O T(24)	37	0	37	0%	0	0	0	782	0	782	6	5	1	0.13%	783	21	70%	0	0	0%	27%	14%	0%	9		DG,GLT,GMT
1	2 N T(24)	41	0	41	0%	0	0	0	878	0	878	31	12	19	2.21%	888	21	56%	0	0	0%	20%	0%	0%	6	,G 2	SST
1	2 S T(24)	46	0	46	0%	0	1	-1	1016	0	1016	26	6	20	2.01%	1,045	22	54%	55	0	100%	30%	17%	2%	8	4	
_		195	0	195	0%	0	1	-1	4224	0	4224	83	44	39	0.93%	4,341	22	58%	55	0	100%	25%	10%	1%	40	9	



District Health Assessment for Multiple District 13 through July 2021

COTERNATION DE				Clubs							Mem	bership				Member	Strength	1	Cancella	tion	Rep	oorts	Finance	Le	eadership
Status/ District Number Name of Months in Status *	Active Clubs	Clubs in Status Quo		% Status Quo Clubs in Financial Suspension	Clubs		Net	Current Members I In Active I Clubs		Current Total Members Count	YTD Add	Net YTD (in Drop Act	cludes ive and	YTD NetGrowth% (includes Active and Status Quo)	Member Count 12 Months Ago	Member	% of Clubs with less than 20 members	Averag Cancelle Club Age	ed Lost Due to	% of Clubs Cancelled for Non-Financia I	% No MMR in 3 Months	% No Officer Report in 12 months	% of Clubs with balance 90+ days	Number of Zone Chairs Recorded	Number District of Officers Region Vacancies Chairs ** Recorded
13 OH1	52	0	52	0%	0	0	0	1471	0	1471	8	5	3	0.20%	1,525	28	37%	0	0	0%	29%	13%	0%	7	0
13 OH2	56	0	56	0%	0	2	-2	1722	0	1722	5	14	-9	-0.52%	1,748	31	30%	1	8	100%	13%	0%	2%	7	4
13 OH3	52	1	53	100%	0	0	0	1366	9	1375	20	10	10	0.73%	1,411	26	51%	0	0	0%	25%	0%	4%	8	2
13 OH4	53	0	53	0%	0	0	0	1367	0	1367	9	6	3	0.22%	1,420	26	34%	0	0	0%	0%	0%	2%	10	1 1st VDG
13 OH5	50	0	50	0%	0	0	0	1327	0	1327	7	12	-5	-0.38%	1,350	27	34%	0	0	0%	22%	0%	4%	7	2 2nd VDG
13 OH6	57	0	57	0%	0	0	0	1645	0	1645	15	11	4	0.24%	1,638	29	35%	0	0	0%	2%	0%	0%	9	2
13 OH7 T(1)	51	0	51	0%	0	0	0	1244	0	1244	12	29	-17	-1.35%	1,316	24	53%	0	0	0%	25%	22%	0%	0	0
	371	1	372	100%	0	2	-2	10142	9	10151	76	87	-11	-0.11%	10,408	27	39%	1	8	100%	16%	5%	2%	48	11

District Health Assessment for Multiple District 14 through July 2021

IMER	WATTONIA				Clubs							Memi	bershi	р			Member	Strength	1	Cancella	tion	Rep	oorts	Finance	Le	aders	ship
	Status/ ct Number e of Months in Status *	Active Clubs	Clubs in Status Quo	Clubs	% Status Quo Clubs n Financial suspension	Clubs	Cancelled Clubs	Net	Current Members In Active Clubs		Current Total Members Count		YTD Drop A	(includes Active and	YTD NetGrowth% (includes Active and Status Quo)	Member Count 12 Months Ago	Average Member Count Per Club	% of Clubs with less than 20 members	Cancelle Club	d Lost Due to	% of Clubs Cancelled for Non-Financia I	% No MMR in 3 Months	% No Officer Report in 12 months	% of Clubs with balance 90+ days	Number of Zone Chairs Recorded	of	
14 A		59	4	63	100%	0	0	0	1392	59	1451	6	4	2	0.14%	1,486	24	51%	0	0	0%	27%	22%	8%	9	0	2nd VDG
14 B	T(24)	32	0	32	0%	0	0	0	718	0	718	8	2	6	0.84%	735	22	47%	0	0	0%	22%	0%	0%	5	0	2nd VDG
14 C	T(24)	44	0	44	0%	0	0	0	1168	0	1168	4	8	-4	-0.34%	1,167	27	39%	0	0	0%	18%	5%	2%	7	0	
14 D	T(2)	42	0	42	0%	0	0	0	1247	0	1247	9	10	-1	-0.08%	1,273	30	36%	0	0	0%	2%	0%	0%	7	0	
14 E	T(24)	34	0	34	0%	0	0	0	796	0	796	10	3	7	0.89%	801	23	44%	0	0	0%	21%	3%	3%	4	0	2nd VDG,GLT,GMT .GST
14 F	T(24)	37	0	37	0%	0	1	-1	1027	0	1027	2	4	-2	-0.19%	1,062	28	30%	37	0	100%	41%	0%	0%	3	1	1st VDG,2nd VDG
14 G		59	1	60	100%	1	0	1	1647	0	1647	47	13	34	2.11%	1,582	28	35%	0	0	0%	0%	3%	2%	12	0	2nd VDG
14 H	T(24)	29	0	29	0%	0	0	0	767	0	767	21	4	17	2.27%	805	26	45%	0	0	0%	21%	3%	0%	4	0	1st VDG,2nd VDG
14 J	T(24)	27	0	27	0%	0	0	0	732	0	732	18	2	16	2.23%	770	27	44%	0	0	0%	41%	0%	0%	0	0	1st VDG,2nd VDG
14 K	T(24)	30	1	31	100%	0	1	-1	738	7	745	1	7	-6	-0.80%	779	25	48%	49	0	100%	13%	6%	3%	5	0	GLT,GST
14 L	T(24)	38	0	38	0%	0	0	0	922	0	922	4	5	-1	-0.11%	978	24	50%	0	0	0%	26%	5%	3%	4	0	1st VDG,2nd VDG
14 M	T(24)	42	0	42	0%	0	1	-1	1035	0	1035	23	16	7	0.68%	1,040	25	38%	29	8	100%	17%	2%	0%	8	3	1st VDG,2nd VDG
14 N	T(24)	37	0	37	0%	0	0	0	939	0	939	8	5	3	0.32%	932	25	43%	0	0	0%	14%	0%	0%	10	0	1st VDG
14 P	T(24)	38	0	38	0%	0	0	0	990	0	990	3	4	-1	-0.10%	1,026	26	32%	0	0	0%	11%	5%	0%	8	0	2nd VDG
14 T	T(5)	42	0	42	0%	0	0	0	1238	0	1238	8	5	3	0.24%	1,299	29	17%	0	0	0%	10%	0%	2%	6	0	2nd VDG
14 U	T(24)	29	2	31	100%	0	0	0	876	31	907	5	6	-1	-0.11%	973	30	29%	0	0	0%	19%	23%	10%	0	0	
	'	•														'	•		•			•	•	•	•		



District Health Assessment for Multiple District 14 through July 2021

•	WIERWATIONIA .			Clubs							Meml	pership			Member	Strength		Cancellat	tion	Rep	orts	Finance	Le	eadership	
	Status/ strict Number ame of Months in Status		Clubs in Status Quo	Total % Status Clubs Quo Clubs in Financia Suspensio	Clubs	Cancelled Clubs	Net	Current Members I In Active I Clubs				YTD (include Drop Active a	,	Months Ago	Member	% of Clubs with less than 20 members	Cancelle Club	d Lost Due to	% of Clubs Cancelled for Non-Financia I	% No MMR in 3 Months	% No Officer Report in 12 months	% of Clubs with balance 90+ days	Number of Zone Chairs Recorded	Number Di of Of Region Vac Chairs Recorded	fficers
14	W T(24)	28	2	30 100%	0	1	-1	592	28	620	3	2	1 0.16%	637	21	50%	46	0	100%	37%	7%	10%	0	0 GLT,G	MT,GST
		647	10	657 100%	1	4	-3	16824	125	16949	180	100	80 0.47%	17,345	26	40%	40	8	100%	19%	5%	3%	92	4	



District Health Assessment for Multiple District 16 through July 2021

WIERHATION NO.				Clubs							Memb	pership				Member	Strength		Cancella	tion	Re	ports	Finance	Le	eaders	hip
Status/ District Number Name of Months in Status *	Active Clubs	Clubs in Status Quo		% Status Quo Clubs in Financia Suspensior	Clubs	Cancelled Clubs	Net	Current Members M In Active II Clubs		Current Total Members Count		Net YTD (in Drop Act	ncludes tive and	YTD NetGrowth% (includes Active and Status Quo)	Months Ago	Member	% of Clubs with less than 20 members	Averag Cancelle Club Age	ed Lost Due to	% of Clubs Cancelled for Non-Financia I	% No MMR in 3 Months	% No Officer Report in 12 months	% of Clubs with balance 90+ days	Number of Zone Chairs Recorded	Numl of Regi Chai Recor	Officers on Vacancies irs **
16 N	57	0	57	0%	0	0	0	1256	0	1256	7	4	3	0.24%	1,297	22	54%	0	0	0%	39%	14%	5%	8	1	2nd VDG
16 J	58	0	58	0%	0	0	0	1411	0	1411	11	17	-6	-0.42%	1,437	24	47%	0	0	0%	3%	21%	0%	11	4	
16 L	55	1	56	100%	0	0	0	1370	17	1387	24	36	-12	-0.86%	1,421	25	48%	0	0	0%	29%	11%	5%	7	0	
	170	1	171	100%	0	0	0	4037	17	4054	42	57	-15	-0.37%	4,155	24	50%	0	0	0%	23%	15%	4%	26	5	



District Health Assessment for Multiple District 17 through July 2021

CHITERNATIONIS				Clubs							Memb	oership				Member	Strength		Cancella	tion	Re	oorts	Finance	Le	eaders	hip
Status/ District Number Name of Month in Status	Clubs	Clubs in Status Quo		% Status Quo Clubs in Financia Suspensior	Clubs	Cancelled Clubs	Net	Current Members N In Active II Clubs		Current Total Members Count	YTD Add	YTD (in	ncludes ctive and	YTD NetGrowth% (includes Active and Status Quo)	Months Ago	Member	% of Clubs with less than 20 members	Averag Cancelle Club Age	ed Lost Due to	% of Clubs Cancelled for Non-Financia I	% No MMR in 3 Months	% No Officer Report in 12 months	% of Clubs with balance 90+ days	Number of Zone Chairs Recorded	Numb of Regio Chai Recore	Officers on Vacancies rs **
17 K	72	0	72	0%	0	0	0	1306	0	1306	6	18	-12	-0.91%	1,338	18	63%	0	0	0%	10%	0%	0%	11	0	2nd VDG
17 A 17 N	73 70		73 71	0% 100%	0	0	0	1492 1424	0 5	1492 1429	10 12	10 9	0	0.00% 0.21%	1,538 1,446		62% 62%	0	0	0% 0%	7% 14%	0% 1%	0% 1%	10 13	4 0	
																								<u> </u>		
	215	1	216	100%	0	0	0	4222	5	4227	28	37	-9	-0.21%	4,322	20	62%	0	0	0%	10%	0%	0%	34	4	



District Health Assessment for Multiple District 18 through July 2021

CM)	FRIATIONAL				Clubs							Memb	pership				Member	Strength	Cancel	ation	Re	ports	Finance	Le	eadership
	Status/ ict Number ne of Months in Status *	Active Clubs	Clubs in Status Quo	Clubs	% Status Quo Clubs n Financia suspensior	Clubs	Cancelled Clubs	Net	Members In Active Clubs	Members	Current Total Members Count	YTD Add	NetGr YTD (included) Drop Active	udes e and	YTD letGrowth% (includes Active and Status Quo)	Months Ago		% of Clubs with less than 20 members	Average Member Cancelled Lost Club Due to Age Cancelle Clubs	Cancelled	% No MMR in 3 Months	% No Officer Report in 12 months	% of Clubs with balance 90+ days	Number of Zone Chairs Recorded	Number District of Officers Region Vacancies Chairs ** Recorded
18 L	T(24)	41	2	43	100%	0	0	0	1116	26	1142	12	18	-6	-0.52%	1,185	27	42%	0 (0%	37%	33%	12%	7	1
18 I	T(24)	53	0	53	0%	0	0	0	1083	0	1083	16	12	4	0.37%	1,089	20	53%	0 (0%	8%	0%	2%	12	4
18 O	T(24)	49	0	49	0%	0	1	-1	978	0	978	4	39	-35	-3.46%	1,006	20	65%	87 29	100%	29%	0%	0%	12	3 2nd VDG
18 N	T(24)	54	1	55	100%	0	0	0	1148	1	1149	11	19	-8	-0.69%	1,169	21	65%	0 (0%	16%	0%	5%	8	0
		197	3	200	100%	0	1	-1	4325	27	4352	43	88	-45	-1.02%	4,449	22	57%	87 29	100%	22%	7%	5%	39	8



District Health Assessment for Multiple District 20 through July 2021

MTERNAT	IONAL				Clubs							Mem	bership				Member	Strength		Cancellat	ion	Rep	orts	Finance	Le	adership
Name	Status/ Number of Months in Status *	Active Clubs	Clubs in Status Quo			New Clubs	Cancelled Clubs	Net	Current Members I In Active I Clubs	Members	Current Total Members Count		NetG YTD (incl Drop Activ	ludes re and	YTD NetGrowth% (includes Active and Status Quo)	Months Ago	Average Member Count Per Club	% of Clubs with less than 20 members	Cancelle Club	d Lost Due to	% of Clubs Cancelled for Non-Financia I	% No MMR in 3 Months	% No Officer Report in 12 months	% of Clubs with balance 90+ days	Number of Zone Chairs Recorded	Number District of Officers Region Vacancies Chairs ** Recorded
20 N		46	0	46	0%	0	0	0	1254	0	1254	11	11	0	0.00%	1,263	27	33%	0	0	0%	24%	11%	0%	9	0
20 E1		39	0	39	0%	0	1	-1	1293	0	1293	12	8	4	0.31%	1,288	33	23%	67	0	100%	23%	15%	0%	8	4 2nd VDG
20 E2	T(24)	35	0	35	0%	0	0	0	874	0	874	3	6	-3	-0.34%	880	25	43%	0	0	0%	0%	3%	3%	4	1
20 W		50	0	50	0%	0	0	0	1314	0	1314	24	17	7	0.54%	1,397	26	36%	0	0	0%	10%	2%	2%	8	5 2nd VDG
20 Y	T(16)	50	0	50	0%	0	0	0	1182	0	1182	6	8	-2	-0.17%	1,186	24	46%	0	0	0%	28%	12%	4%	4	0
20 O		49	0	49	0%	0	1	-1	1279	0	1279	7	14	-7	-0.54%	1,373	26	35%	73	0	100%	6%	2%	0%	5	4
20 R1	T(24)	28	1	29	100%	0	1	-1	734	10	744	3	3	0	0.00%	783	26	38%	5	0	100%	31%	17%	3%	6	0 1st VDG,2nd VDG
20 R2	T(24)	40	1	41	100%	0	0	0	1001	11	1012	30	4	26	2.64%	1,001	25	54%	0	0	0%	34%	17%	7%	0	0 GLT,GMT,GST
20 K1		77	0	77	0%	1	0	1	1948	0	1948	39	9	30	1.56%	1,911	25	34%	0	0	0%	27%	10%	9%	16	8
20 K2	T(24)	32	2	34	100%	0	0	0	1088	5	1093	24	12	12	1.11%	1,121	34	32%	0	0	0%	9%	15%	9%	8	0
20 S	T(2)	42	2	44	100%	0	0	0	1215	18	1233	4	5	-1	-0.08%	1,289	29	45%	0	0	0%	20%	14%	7%	0	0
		488	6	494	100%	1	3	-2	13182	44	13226	163	97	66	0.50%	13,492	27	38%	48	0	100%	20%	10%	4%	68	22



District Health Assessment for Multiple District 21 through July 2021

To the second	TERNATIONAL			С	lubs							Memb	ership				Member	Strength		Cancellat	tion	Rep	oorts	Finance	Le	eadership	
	Status/ rict Number me of Months in Status *	Active Clubs	Clubs in Status Quo	Clubs in F			Cancelled Clubs	Net	Current Members In Active Clubs	Members	Current Total Members Count		Net G YTD (inc Drop Activ	ludes ve and	YTD NetGrowth% (includes Active and Status Quo)	Months Ago	Member	% of Clubs with less than 20 members	Cancelle Club	d Lost Due to	% of Clubs Cancelled for Non-Financia I	% No MMR in 3 Months	% No Officer Report in 12 months	% of Clubs with balance 90+ days	Number of Zone Chairs Recorded		District Officers /acancies **
21 N		56	0	56	0%	0	1	-1	1432	0	1432	12	23	-11	-0.76%	1,447	26	50%	60	0	100%	14%	0%	2%	12	0	
21 S	T(13)	50	1	51 1	100%	0	0	0	1122	7	1129	23	22	1	0.09%	1,186	22	45%	0	0	0%	12%	6%	6%	7	2	
		106	1	107 1	100%	0	1	-1	2554	7	2561	35	45	-10	-0.39%	2,633	24	48%	60	0	100%	13%	3%	4%	19	2	



District Health Assessment for Multiple District 22 through July 2021

ANTERNI	TIONAL				Clubs							Mem	bership				Member	Strength		Cancella	tion	Rej	oorts	Finance	Le	aders	nip
Name	Status/ t Number of Months in Status *	Active Clubs	Clubs in Status Quo		% Status Quo Clubs in Financia Suspensior	Clubs I	Cancelled Clubs	Net	Members In Active Clubs		Current Total Members Count		Net@ YTD (inc Drop Activ	ludes ve and	YTD NetGrowth% (includes Active and Status Quo)	Member Count 12 Months Ago	Member	% of Clubs with less than 20 members		e Members ed Lost Due to Cancelled I Clubs	% of Clubs Cancelled for Non-Financia I	% No MMR in 3 Months	% No Officer Report in 12 months	% of Clubs with balance 90+ days	Number of Zone Chairs Recorded	Numb of Regio Chair Record	Officers on Vacancies s **
22 A	T(24)	26	0	26	0%	0	0	0	624	0	624	4	5	-1	-0.16%	667	24	50%	0	0	0%	31%	8%	4%	3	-	1st VDG,2nd VDG,GLT,GMT ,GST
22 B		46	1	47	100%	0	0	0	1279	21	1300	3	5	-2	-0.15%	1,296	28	43%	0	0	0%	13%	11%	9%	0	0	GLT,GMT,GST
22 C	T(13)	43	2	45	100%	0	0	0	1154	10	1164	6	5	1	0.09%	1,228	27	51%	0	0	0%	13%	13%	11%	6	0	
22 D	T(14)	36	0	36	0%	0	0	0	1162	0	1162	2	12	-10	-0.85%	1,222	32	36%	0	0	0%	6%	8%	0%	5	0	2nd VDG
22 W		54	0	54	0%	0	0	0	1658	0	1658	22	16	6	0.36%	1,744	31	33%	0	0	0%	9%	2%	0%	12	4	
		205	3	208	100%	0	0	0	5877	31	5908	37	43	-6	-0.10%	6,157	29	42%	0	0	0%	13%	8%	5%	26	4	



District Health Assessment for Multiple District 23 through July 2021

CHITERNATIONAL				Clubs							Memb	pership				Member	Strength		Cancella	tion	Re	ports	Finance	Le	eaders	hip
Status District Numbe Name of Mont in Statu	er Clubs hs	Clubs in Status Quo	i	% Status Quo Clubs in Financia Suspensior	Clubs	Cancelled Clubs	Net	Current Members N In Active II Clubs		Current Total Members Count	YTD Add	Net(YTD (inc Drop Acti	cludes ve and	YTD letGrowth% (includes Active and Status Quo)	Months Ago		% of Clubs with less than 20 members	Averag Cancelle Club Age	ed Lost Due to	% of Clubs Cancelled for Non-Financia I	% No MMR in 3 Months	% No Officer Report in 12 months	% of Clubs with balance 90+ days	Number of Zone Chairs Recorded	Numb of Region Chai Recore	Officers on Vacancies rs **
23 A	48	0	48	0%	0	1	-1	1258	0	1258	16	8	8	0.64%	1,294	26	52%	70	0	100%	13%	0%	0%	8	4	2nd VDG
23 B	53	0	53	0%	0	0	0	1746	0	1746	15	18	-3	-0.17%	1,719	33	28%	0	0	0%	0%	0%	2%	7	0	
23 C	56	0	56	0%	0	0	0	1579	0	1579	8	20	-12	-0.75%	1,701	28	38%	0	0	0%	2%	0%	2%	10	2	2nd VDG
	157	0	157	0%	0	1	-1	4583	0	4583	39	46	-7	-0.15%	4,714	29	39%	70	0	100%	4%	0%	1%	25	6	



District Health Assessment for Multiple District 24 through July 2021

WIERNATIONAL P				Clubs							Mem	bership				Member	Strength		Cancella	tion	Rej	oorts	Finance	Le	eadership
Status/ District Number Name of Months in Status *	Active Clubs	Clubs in Status Quo		% Status Quo Clubs in Financia Suspensior	Clubs		Net	1		Current Total Members Count	YTD Add	YTD (includ Drop Active a	wth NetGr	ludes ve and	Member Count 12 Months Ago	Average Member Count Per Club	% of Clubs with less than 20 members	Cancelle Club	ed Lost Due to	% of Clubs Cancelled for Non-Financia I	% No MMR in 3 Months	% No Officer Report in 12 months	% of Clubs with balance 90+ days	Number of Zone Chairs Recorded	Number District of Officers Region Vacancies Chairs ** Recorded
24 C	59	0	59	0%	0	0	0	1366	0	1366	10	18	-8 -0.	.58%	1,369	23	53%	0	0	0%	20%	12%	0%	12	4
24	89	1	90	100%	0	0	0	1928	3 10	1938	14	14	0 0.	.00%	2,061	22	54%	0	0	0%	10%	8%	4%	14	5
24 L	89	4	93	100%	0	1	-1	2445	5 25	2470	32	56	-24 -0.	.96%	2,578	27	48%	44	15	100%	8%	8%	6%	17	0 GLT,GMT,GST
	237	5	242	100%	0	1	-1	5739	9 35	5774	56	88	-32 -0.	.55%	6,008	24	52%	44	15	100%	12%	9%	4%	43	9



District Health Assessment for Multiple District 25 through July 2021

To the second	FRIATIONAL				Clubs							Memi	oershi	ip			Member	Strength		Cancella	tion	Rep	orts	Finance	Le	adership	
	Status/ ict Number ne of Months in Status *	Active Clubs	Clubs in Status Quo		% Status Quo Clubs in Financial Suspensior	Clubs	Cancelled Clubs		Members		Current Total Members Count	YTD Add	YTD Drop	(includes Active and	YTD NetGrowth% (includes Active and Status Quo)	Member Count 12 Months Ago	Average Member Count Per Club	% of Clubs with less than 20 members	Cancelle Club	d Lost Due to	% of Clubs Cancelled for Non-Financia I	% No MMR in 3 Months	% No Officer Report in 12 months	% of Clubs with balance 90+ days	Number of Zone Chairs Recorded	of	District Officers Vacancies **
25 A	T(14)	49	0	49	0%	0	0	0	1199	0	1199	16	15	1	0.08%	1,243	24	47%	0	0	0%	0%	12%	2%	0	0	
25 B	T(24)	46	1	47	100%	0	1	-1	1044	16	1060	5	2	3	0.28%	1,127	23	47%	83	0	100%	19%	11%	2%	6	0 2nd VD0 .GS	G,GLT,GMT
25 C		54	0	54	0%	0	1	-1	1373	0	1373	9	2	7	0.51%	1,424	25	50%	14	0	100%	11%	0%	0%	5	0	
25 D	T(24)	37	1	38	100%	0	1	-1	1148	14	1162	11	24	-13	-1.11%	1,160	31	34%	76	14	100%	18%	3%	8%	6	1 2nd	VDG
25 E		56	0	56	0%	0	0	0	1299	0	1299	15	13	2	0.15%	1,302	23	45%	0	0	0%	20%	0%	0%	11	3	
25 F		59	0	59	0%	0	1	-1	1405	0	1405	7	7	0	0.00%	1,498	24	42%	8	0	100%	17%	7%	0%	0	0 2nd	VDG
25 G		48	0	48	0%	0	0	0	1251	0	1251	9	7	2	0.16%	1,300	26	46%	0	0	0%	8%	2%	0%	9	0	
		349	2	351	100%	0	4	-4	8719	30	8749	72	70	2	0.02%	9,054	25	45%	45	14	100%	13%	5%	1%	37	4	



District Health Assessment for Multiple District 26 through July 2021

CAVERNI	ATIONAL				Clubs							Mem	bership				Member	Strength		Cancella	tion	Rep	oorts	Finance	Le	eaders	hip
	Status/ t Number of Months in Status *	Active Clubs	Clubs in Status Quo		% Status Quo Clubs in Financia Suspensior	Clubs	Cancelled Clubs	Net	Members Me In Active In Clubs		Current Total Members Count	YTD Add	Neto YTD (inc Drop Act	cludes ive and	YTD NetGrowth% (includes Active and Status Quo)	Months Ago	Average Member Count Per Club	% of Clubs with less than 20 members	Cancelle Club	Due to	% of Clubs Cancelled for Non-Financia I	% No MMR in 3 Months	% No Officer Report in 12 months	% of Clubs with balance 90+ days	Number of Zone Chairs Recorded	Numl of Regi Chai Recor	Officers on Vacancies rs **
26 M1	T(24)	38	0	38	3 0%	0	0	0	1045	0	1045	11	15	-4	-0.38%	1,043	28	50%	0	0	0%	34%	3%	3%	8	0	GST
26 M2	T(16)	38	0	38	3 0%	0	0	0	1203	0	1203	5	1	4	0.33%	1,219	32	32%	0	0	0%	11%	13%	0%	8	0	GLT,GMT,GST
26 M3	T(24)	52	2	54	100%	0	0	0	1112	31	1143	2	9	-7	-0.61%	1,208	21	50%	0	0	0%	43%	28%	6%	7	0	
26 M4	T(24)	55	0	55	5 0%	0	0	0	1106	0	1106	5	9	-4	-0.36%	1,193	20	55%	0	0	0%	44%	35%	2%	5	0	2nd VDG
26 M5	T(24)	43	1	44	100%	0	0	0	939	7	946	8	6	2	0.21%	1,001	22	55%	0	0	0%	20%	14%	2%	0	0	2nd VDG,GLT,GMT
26 M6	T(24)	39	0	39	0%	0	0	0	845	0	845	18	8	10	1.20%	866	22	49%	0	0	0%	15%	15%	8%	7	0	,GST
26 M7	T(2)	35	1	36	5 100%	0	0	0	1231	20	1251	15	35	-20	-1.57%	1,333	35	42%	0	0	0%	22%	14%	3%	0	0	2nd VDG,GLT,GMT ,GST
		300	4	304	100%	0	0	0	7481	58	7539	64	83	-19	-0.25%	7,863	25	48%	0	0	0%	29%	19%	3%	35	0	



District Health Assessment for Multiple District 27 through July 2021

WIENATIONAL.				Clubs							Mem	bership				Member	Strength		Cancellat	ion	Rep	orts	Finance	Le	eadership
Status/ District Number Name of Months in Status *	Active Clubs	Clubs in Status Quo			Clubs	Cancelled Clubs	Net	Current Members In Active Clubs	Members	Current Total Members Count	YTD Add	Net YTD (in Drop Act	cludes ive and	YTD NetGrowth% (includes Active and Status Quo)	Months Ago	Average Member Count Per Club	% of Clubs with less than 20 members	Cancelle Club	Due to	% of Clubs Cancelled for Ion-Financia	% No MMR in 3 Months	% No Officer Report in 12 months	% of Clubs with balance 90+ days	Number of Zone Chairs Recorded	Number District of Officers Region Vacancies Chairs ** Recorded
27 A1	50	1	51	100%	0	0	0	1868	13	1881	41	17	24	1.29%	1,804	37	29%	0	0	0%	2%	6%	2%	10	0
27 A2	40	0	40	0%	0	0	0	1347	0	1347	6	9	-3	-0.22%	1,389	34	23%	0	0	0%	13%	0%	3%	8	5
27 B1	63	0	63	0%	0	0	0	1840	0	1840	18	18	0	0.00%	1,849	29	35%	0	0	0%	2%	0%	2%	11	0 2nd VDG
27 B2	67	0	67	0%	0	0	0	2178	0	2178	14	19	-5	-0.23%	2,146	33	28%	0	0	0%	9%	1%	0%	4	0 1st VDG,GMT,GS
27 C1	52	0	52	0%	0	0	0	1384	0	1384	8	8	0	0.00%	1,395	27	27%	0	0	0%	17%	8%	2%	0	0
27 C2	41	0	41	0%	0	0	0	1392	0	1392	26	14	12	0.87%	1,304	34	27%	0	0	0%	7%	5%	0%	8	0 1st VDG,2nd VDG
27 D1	61	0	61	0%	0	0	0	2138	0	2138	12	19	-7	-0.33%	2,104	35	21%	0	0	0%	3%	3%	0%	12	0
27 D2	48	0	48	0%	0	0	0	1508	0	1508	21	12	9	0.60%	1,566	31	29%	0	0	0%	15%	10%	2%	8	5 2nd VDG
27 E1	46	0	46	0%	0	0	0	1466	0	1466	15	5	10	0.69%	1,555	32	24%	0	0	0%	28%	20%	4%	0	0 1st VDG
27 E2	45	0	45	0%	0	0	0	1616	0	1616	27	6	21	1.32%	1,630	36	27%	0	0	0%	18%	13%	0%	0	0 1st VDG,2nd VDG
	513	1	514	100%	0	0	0	16737	13	16750	188	127	61	0.37%	16,742	33	27%	0	0	0%	11%	6%	1%	61	10



District Health Assessment for Multiple District 28 through July 2021

To the second	TERNATIONAL	Clubs										Meml	oership				Member	Strength		Cancella	tion	Rep	oorts	Finance	Le	eadership	_
	Status/ rict Number ne of Months in Status *	Active Clubs	Clubs in Status Quo	Clubs	% Status Quo Clubs in Financia Suspensior	Clubs	Cancelled Clubs	Net	Current Members In Active Clubs		Current Total Members Count	YTD Add	Ne YTD (ir Drop Ac	ncludes tive and	YTD NetGrowth% (includes Active and Status Quo)	Months Ago	Member	% of Clubs with less than 20 members	Cancelle Club	d Lost Due to	% of Clubs Cancelled for Non-Financia I	% No MMR in 3 Months	% No Officer Report in 12 months	% of Clubs with balance 90+ days	Number of Zone Chairs Recorded	Number District of Officers Region Vacancie Chairs ** Recorded	rs
28 U	T(24)	27	0	27	0%	0	0	0	420	0	420	0	1	-1	-0.24%	450	16	78%	0	0	0%	44%	4%	0%	7	0	_
28 T	T(24)	26	0	26	0%	0	0	0	524	0	524	5	11	-6	-1.13%	562	20	58%	0	0	0%	50%	62%	4%	0	0 GLT,GMT,G	ST_
		53	0	53	0%	0	0	0	944	0	944	5	12	-7	-0.74%	1,012	18	68%	0	0	0%	47%	32%	2%	7	0	_



District Health Assessment for Multiple District 29 through July 2021

CAVIERNIK.	TIONAL				Clubs							Meml	bership				Member	Strength		Cancella	tion	Rep	oorts	Finance	Le	eaders	ship
Name	Status/ Number of Months in Status *	Active Clubs	Clubs in Status Quo		% Status Quo Clubs in Financia Suspension	Clubs	Cancelled Clubs	Net	Current Members I In Active Clubs		Current Total Members Count	YTD Add	NetG YTD (incl Drop Activ	ludes /e and	YTD NetGrowth% (includes Active and Status Quo)	Months Ago	Average Member Count Per Club	% of Clubs with less than 20 members	Cancello Club	ed Lost Due to	% of Clubs Cancelled for Non-Financia I	% No MMR in 3 Months	% No Officer Report in 12 months	% of Clubs with balance 90+ days	Number of Zone Chairs Recorded	Num Reg Cha Reco	f Officers ion Vacancies iirs **
29 L	T(24)	52	1	53	100%	0	0	0	1137	4	1141	5	6	-1	-0.09%	1,191	22	58%	0	0	0%	2%	2%	4%	10	0	2nd VDG
29 C 29 I	T(24)	55 56		56 56		0	0	0		4 0	1069 1497	1	8 17	-7 -4	-0.65% -0.27%	1,096 1,511	19 27	55% 38%	0	0	0% 0%	0% 9%	0% 0%	4% 0%	9	0	2nd VDG,GLT,GMT ,GST 2nd VDG
		163	2	165	100%	0	0	0	3699	8	3707	19	31	-12	-0.32%	3,798	23	50%	0	0	0%	4%	1%	2%	19	0	



District Health Assessment for Multiple District 30 through July 2021

The same	RWATIONAL				Clubs							Memb	oership)			Member	Strength		Cancella	tion	Rej	oorts	Finance	Le	eaders	hip
	Status/ ct Number e of Months in Status *	Active Clubs	Clubs in Status Quo		% Status Quo Clubs in Financial Suspensior	Clubs	Cancelled Clubs	Net	Current Members In Active Clubs		Current Total Members Count	YTD Add	YTD (i	includes ctive and	YTD NetGrowth% (includes Active and Status Quo)	Months Ago	Member	% of Clubs with less than 20 members	Cancelle Club	d Lost Due to	% of Clubs Cancelled for Non-Financia I	% No MMR in 3 Months	% No Officer Report in 12 months	% of Clubs with balance 90+ days	Number of Zone Chairs Recorded	of	
30 M	T(24)	47	0	47	0%	0	1	-1	869	0	869	8	28	-20	-2.25%	913	18	66%	72	0	100%	19%	0%	0%	11	0	GLT,GMT,GST
30 S	T(24)	40	3	43	100%	0	0	0	825	39	864	8	4	4	0.47%	929	21	60%	0	0	0%	30%	21%	9%	0	-	2nd VDG,GLT,GMT ,GST
		87	3	90	100%	0	1	-1	1694	39	1733	16	32	-16	-0.91%	1,842	20	63%	72	0	100%	24%	10%	4%	11	0	



District Health Assessment for Multiple District 31 through July 2021

*	MTERNATIONAL				Clubs							Mem	pership				Member	Strength	_	Cancella	tion	Rej	oorts	Finance	Le	adership	
	Status/ strict Number ame of Months in Status *	Active Clubs			% Status Quo Clubs in Financia Suspension	Clubs	Cancelled Clubs	Net	Members In Active Clubs		Current Total Members Count	YTD Add	Net C YTD (inc Drop Activ	ludes ve and	YTD NetGrowth% (includes Active and Status Quo)	Months Ago	Average Member Count Per Club	% of Clubs with less than 20 members	Cancelle Club	d Lost Due to	% of Clubs Cancelled for Non-Financia I	% No MMR in 3 Months	% No Officer Report in 12 months	% of Clubs with balance 90+ days	Number of Zone Chairs Recorded		District Officers acancies **
31	L T(24)	53	2	55	100%	0	0	0	850	39	889	13	7	6	0.68%	976	16	73%	0	0	0%	27%	22%	5%	0	1 GLT,G	GMT,GST
31	T(24)	50	0	50	0%	0	0	0	959	0	959	7	14	-7	-0.72%	1,035	19	60%	0	0	0%	14%	12%	4%	7	0	
31	O T(24)	53	0	53	0%	0	0	0	1128	0	1128	19	6	13	1.17%	1,087	21	53%	0	0	0%	17%	11%	0%	11	0	
31	N T(24)	55	0	55	0%	0	0	0	1022	0	1022	13	6	7	0.69%	1,039	19	71%	0	0	0%	18%	11%	4%	10	3	
31	S T(24)	49	1	50	100%	0	0	0	951	16	967	10	12	-2	-0.21%	977	19	64%	0	0	0%	22%	10%	6%	10	4	
		260	3	263	100%	0	0	0	4910) 55	4965	62	45	17	0.34%	5,114	19	64%	0	0	0%	20%	13%	4%	38	8	



District Health Assessment for Multiple District 32 through July 2021

WERNATIONE	Clubs										Meml	pership				Member	Strength		Cancella	tion	Rep	oorts	Finance	Le	eadership	
Status/ District Number Name of Months in Status *	Active Clubs	Clubs in Status Quo		% Status Quo Clubs in Financial Suspension	Clubs	Cancelled Clubs	Net	Current Members In Active Clubs	Members	Current Total Members Count	YTD Add	Ne YTD (ir Drop Ac	ncludes tive and	YTD NetGrowth% (includes Active and Status Quo)	Months Ago	Member	% of Clubs with less than 20 members	Cancelle Club	ed Lost Due to	% of Clubs Cancelled for Non-Financia I	% No MMR in 3 Months	% No Officer Report in 12 months	•	Number of Zone Chairs Recorded		District Officers acancies
32 C	60	0	60	0%	0	0	0	1384	0	1384	10	14	-4	-0.29%	1,392	23	50%	0	0	0%	17%	10%	0%	7	0	
32 S	62	2	64	100%	0	0	0	1600	31	1631	26	37	-11	-0.67%	1,652	26	50%	0	0	0%	13%	0%	8%	10	0	
	122	2	124	100%	0	0	0	2984	31	3015	36	51	-15	-0.50%	3,044	25	50%	0	0	0%	15%	5%	4%	17	0	



District Health Assessment for Multiple District 33 through July 2021

•	ATERNATIONAL .	Clubs									Mem	bership				Member	r Strength		Cancella	tion	Re	ports	Finance	L	eadership		
	Status/ strict Number ame of Months in Status *	Active Clubs	Clubs in Status Quo		% Status Quo Clubs n Financia Suspensio	Clubs	Cancelled Clubs	Net	Members In Active Clubs		Current Total Members Count		YTD (i Drop Ad	ncludes ctive and	YTD NetGrowth% (includes Active and Status Quo)	Months Ago	Member	% of Clubs with less than 20 members		e Members ed Lost Due to Cancelled Clubs	% of Clubs Cancelled for Non-Financia I	% No MMR in 3 Months	% No Officer Report in 12 months	% of Clubs with balance 90+ days	Number of Zone Chairs Recorded	of (District Officers acancies **
33	Y T(24)	35	0	35	0%	0	0	0	859	0	859	1	2	-1	-0.12%	907	25	46%	0	0	0%	40%	17%	0%	8	0 2nd VDG, ,GST	,GLT,GMT
33	Α	45	0	45	0%	0	0	0	1260	0	1260	12	8	4	0.32%	1,344	28	36%	0	0	0%	11%	0%	2%	7	4	
33	N T(24)	39	0	39	0%	0	0	0	1125	0	1125	0	9	-9	-0.79%	1,195	29	33%	0	0	0%	18%	23%	3%	5	2	
33	K	47	0	47	0%	0	0	0	1606	0	1606	7	9	-2	-0.12%	1,691	34	32%	0	0	0%	11%	2%	0%	10	5	
33	s	48	0	48	0%	0	1	-1	1611	0	1611	6	11	-5	-0.31%	1,586	34	31%	98	0	100%	8%	2%	2%	10	3 2nd \	VDG
		214	0	214	0%	0	1	-1	6461	0	6461	26	39	-13	-0.20%	6,723	30	35%	98	0	100%	16%	8%	1%	40	14	



District Health Assessment for Multiple District 34 through July 2021

ANTER	WATIONAL	Clubs										Memb	ership				Member	Strength		Cancella	tion	Re	ports	Finance	Le	adersh	ip
	Status/ ct Number e of Months in Status *	Active Clubs	Clubs in Status Quo		% Status Quo Clubs in Financia Suspensior	Clubs	Cancelled Clubs	Net	Members M In Active I Clubs		Current Total Members Count	YTD Add	Net YTD (in Drop Act	ncludes tive and	YTD NetGrowth% (includes Active and Status Quo)	Months Ago	Member	% of Clubs with less than 20 members	Average Cancelle Club Age	ed Lost Due to	% of Clubs Cancelled for Non-Financia I	% No MMR in 3 Months	% No Officer Report in 12 months	% of Clubs with balance 90+ days	Number of Zone Chairs Recorded	Numbe of Regio Chairs Record	Officers 1 Vacancies 2 **
34 A	T(24)	40	1	41	100%	0	0	0	1014	16	1030	5	20	-15	-1.44%	993	25	56%	0	0	0%	29%	15%	2%	0	0 (SMT
34 B 34 C	T(24)		0	37 38		0	0	0	771 995	0	771 995	12 28	26 11	-14 17	-1.78% 1.74%	730 1,035		49% 42%	0	0	0% 0%	22% 18%	14% 5%	0% 3%	8	0	GMT
		115	1	116	100%	0	0	0	2780	16	2796	45	57	-12	-0.43%	2,758	24	49%	0	0	0%	23%	11%	2%	18	0	



District Health Assessment for Multiple District 35 through July 2021

TIN THE REAL PROPERTY.	RWATIONAL.	Clubs										Meml	bership				Member	Strength	Cancella	ation	Re	ports	Finance	Le	eadership
	Status/ ct Number e of Months in Status *	Active Clubs	Clubs in Status Quo	Clubs	% Status Quo Clubs n Financia Suspension	Clubs		Net	Current Members In Active Clubs	Members	Current Total Members Count		YTD (inclu Drop Active	owth Nudes and	YTD letGrowth% (includes Active and Status Quo)	Months Ago		% of Clubs with less than 20 members	Average Members Cancelled Lost Club Due to Age Cancelled Clubs	% of Clubs Cancelled for Non-Financia I	% No MMR in 3 Months	% No Officer Report in 12 months	% of Clubs with balance 90+ days	Number of Zone Chairs Recorded	Number District of Officers Region Vacancies Chairs ** Recorded
35 L	T(24)	61	2	63	100%	0	1	-1	1226	35	1261	28	5	23	1.86%	1,061	20	57%	11 0	100%	27%	11%	6%	11	4
35 I	T(15)	46	0	46	0%	0	0	0	1150	0	1150	26	11	15	1.32%	1,202	25	48%	0 0	0%	7%	13%	2%	8	2
35 O	T(15)	52	0	52	0%	0	0	0	1219	0	1219	27	34	-7	-0.57%	1,174	23	46%	0 0	0%	13%	8%	2%	9	2
35 N		55	0	55	0%	0	0	0	1310	0	1310	37	26	11	0.85%	1,207	24	49%	0 0	0%	20%	11%	4%	11	2
		214	2	216	100%	0	1	-1	4905	35	4940	118	76	42	0.86%	4,644	23	50%	11 0	100%	18%	11%	4%	39	10



District Health Assessment for Multiple District 36 through July 2021

ATTE	WATIONAL				Clubs							Memb	pership				Member	Strength		Cancellat	ion	Rep	orts	Finance	Le	aders	hip
	Status/ ct Number e of Months in Status *	Active Clubs	Clubs in Status Quo		% Status Quo Clubs in Financia Suspensior	Clubs	Cancelled Clubs	Net	Members	Current Members In Status Quo Clubs	Current Total Members Count	YTD Add	Net YTD (inc Drop Act	cludes ive and	YTD NetGrowth% (includes Active and Status Quo)	Months Ago	Average Member Count Per Club	% of Clubs with less than 20 members	Cancelled Club	Lost Due to	% of Clubs Cancelled for Ion-Financia	% No MMR in 3 Months	% No Officer Report in 12 months	% of Clubs with balance 90+ days	Number of Zone Chairs Recorded	Numb of Regio Chai Recore	Officers on Vacancies 's **
36 O	T(24)	35	1	36	100%	0	0	0	836	19	855	14	20	-6	-0.70%	910	24	53%	0	0	0%	6%	6%	6%	5	1	2nd VDG
36 R	T(24)	32	0	32	0%	0	0	0	685	5 0	685	15	10	5	0.74%	719	21	59%	0	0	0%	19%	6%	0%	8		1st VDG,2nd VDG
36 E	T(24)	30	1	31	100%	0	1	-1	623	3 7	630	5	20	-15	-2.33%	678	21	52%	75	4	100%	29%	0%	3%	4	4	
36 G	T(24)	30	0	30	0%	0	0	0	743	3 0	743	14	16	-2	-0.27%	799	25	53%	0	0	0%	0%	0%	0%	0	_	1st VDG,2nd VDG,GLT,GMT ,GST
		127	2	129	100%	0	1	-1	2887	7 26	2913	48	66	-18	-0.61%	3,106	23	54%	75	4	100%	13%	3%	2%	17	5	



District Health Assessment for Multiple District 38 through July 2021

MIER	ATIONAL	Clubs										Mem	bership				Member	Strength		Cancella	tion	Rej	oorts	Finance	Le	eadership
Distric Name	Status/ et Number of Months in Status *	Active Clubs	Clubs in Status Quo	i	% Status Quo Clubs in Financia Suspension	Clubs	Cancelled Clubs	Net	Members	Current Members In Status Quo Clubs	Current Total Members Count	YTD Add	Net YTD (in Drop Act	cludes ive and	YTD NetGrowth% (includes Active and Status Quo)	Months Ago	Average Member Count Per Club	% of Clubs with less than 20 members	Cancelled Club	l Lost Due to	% of Clubs Cancelled for Non-Financia I	% No MMR in 3 Months	% No Officer Report in 12 months	% of Clubs with balance 90+ days	Number of Zone Chairs Recorded	Number District of Officers Region Vacancies Chairs ** Recorded
38 L	T(24)	38	0	38	0%	0	0	0	792	2 0	792	1	5	-4	-0.50%	815	21	50%	0	0	0%	37%	0%	3%	0	0 DG,1st VDG,2nd VDG,GLT,GMT ,GST
38 I	T(24)	33	0	33	0%	0	0	0	785	5 0	785	1	7	-6	-0.76%	808	24	48%	0	0	0%	15%	0%	0%	7	0 2nd VDG
38 O	T(24)	24	0	24	0%	0	0	0	766	6 0	766	1	3	-2	-0.26%	773	32	42%	0	0	0%	17%	0%	4%	3	0 GLT,GMT,GST
38 N	T(24)	28	0	28	0%	0	0	0	698	3 0	698	7	7	0	0.00%	712	25	50%	0	0	0%	25%	0%	0%	4	0 GMT
		123	0	123	0%	0	0	0	304	1 0	3041	10	22	-12	-0.39%	3,108	25	48%	0	0	0%	24%	0%	2%	14	0



District Health Assessment for Multiple District 39 through July 2021

•	WIERHATIONIA .				Clubs				_			Meml	bership				Member	Strength		Cancella	tion	Rep	ports	Finance	Le	eadersh	ip
	Status/ strict Number ame of Months in Status *	Active Clubs	Clubs in Status Quo	Clubs	% Status Quo Clubs in Financial Suspension	Clubs	Cancelled Clubs	Net	Current Members In Active Clubs		Current Total Members Count	YTD Add	Net YTD (in Drop Act	cludes tive and	YTD NetGrowth% (includes Active and Status Quo)	Months Ago	Member	% of Clubs with less than 20 members	Cancelle Club	d Lost Due to	% of Clubs Cancelled for Non-Financia I	% No MMR in 3 Months	% No Officer Report in 12 months	% of Clubs with balance 90+ days	Number of Zone Chairs Recorded	of	
39	W T(24)	30	1	31	100%	0	1	-1	775	59	834	10	4	6	0.72%	866	26	29%	61	0	100%	29%	16%	6%	0		nd DG,GMT,GST
39	E T(24)	23	0	23	3 0%	0	0	0	395	0	395	3	3	0	0.00%	394	17	70%	0	0	0%	39%	0%	0%	0	0 G	ELT,GMT,GST
		53	1	54	100%	0	1	-1	1170	59	1229	13	7	6	0.49%	1,260	23	46%	61	0	100%	33%	9%	4%	0	0	



District Health Assessment for Multiple District 40 through July 2021

•	WIERNATIONAL				Clubs							Meml	oership				Member	Strength		Cancella	tion	Re	ports	Finance	Le	eadership	<u> </u>
	Status/ trict Number ime of Months in Status *	Active Clubs	Clubs in Status Quo	Clubs	% Status Quo Clubs In Financia Suspensior	Clubs		Net	Current Members In Active Clubs	Members	Current Total Members Count	YTD Add	NetG YTD (incl Drop Activ	ludes re and	YTD NetGrowth% (includes Active and Status Quo)	Months Ago	Member	% of Clubs with less than 20 members	Average Cancelle Club Age	ed Lost Due to	% of Clubs Cancelled for Non-Financia I	% No MMR in 3 Months	% No Officer Report in 12 months	% of Clubs with balance 90+ days	Number of Zone Chairs Recorded	of Region \ Chairs	District Officers Vacancies
40	N T(24)	25	0	25	0%	0	0	0	491	0	491	1	3	-2	-0.41%	472	20	56%	0	0	0%	20%	0%	0%	7	1	
40	S T(24)	25	0	25	0%	0	0	0	418	0	418	1	6	-5	-1.18%	436	17	72%	0	0	0%	36%	32%	4%	7	0	
		50	0	50	0%	0	0	0	909	0	909	2	9	-7	-0.76%	908	18	64%	0	0	0%	28%	16%	2%	14	1	



District Health Assessment for Multiple District 43 through July 2021

MTERNATIONAL	Clubs						_				Meml	bership	1			Member	Strength		Cancella	tion	Rep	oorts	Finance	Le	eadership
Status/ District Number Name of Months in Status *	Active Clubs	Clubs in Status Quo	Clubs in I		New (Clubs	Cancelled Clubs	Net	Current Members In Active Clubs	Members	Current Total Members Count	YTD Add	YTD (i Drop A	ncludes ctive and	YTD NetGrowth% (includes Active and Status Quo)	Months Ago	Member	% of Clubs with less than 20 members	Cancelle Club	d Lost Due to	% of Clubs Cancelled for Non-Financia I	% No MMR in 3 Months	% No Officer Report in 12 months	% of Clubs with balance 90+ days	Number of Zone Chairs Recorded	Number District of Officers Region Vacancies Chairs ** Recorded
District 43 K	68	2	70 1	100%	0	0	0	1855	30	1885	36	22	14	0.75%	1,943	27	43%	0	0	0%	27%	10%	3%	9	4
43 Y	82	1	83 1	100%	0	0	0	1771	20	1791	15	10	5	0.28%	1,848	22	54%	0	0	0%	41%	20%	2%	0	0 GMT,GST
	150	3	153 1	100%	0	0	0	3626	50	3676	51	32	19	0.52%	3,791	25	49%	0	0	0%	35%	16%	3%	9	4



District Health Assessment for Multiple District 44 through July 2021

(WIERNATIONAL.				Clubs							Memb	ership				Member	Strength		Cancellat	tion	Rep	orts	Finance	Le	eadership	<u> </u>
	Status/ strict Number lame of Months in Status		Clubs in Status Quo			Clubs		Net	Current Members In Active Clubs	Members	Current Total Members Count		NetG YTD (incl Drop Activ	ludes /e and	YTD NetGrowth% (includes Active and Status Quo)	Months Ago	Member	% of Clubs with less than 20 members	Cancelle Club	d Lost Due to	% of Clubs Cancelled for Non-Financia I	% No MMR in 3 Months	% No Officer Report in 12 months	% of Clubs with balance 90+ days	Number of Zone Chairs Recorded	of	District Officers Vacancies
44	N T(24)	40	3	43	100%	0	0	0	1031	16	1047	6	7	-1	-0.10%	1,077	26	44%	0	0	0%	2%	9%	7%	8	0 1st VD0	VDG,2nd G
44	н Т(24)	38	0	38	0%	0	0	0	1169	0	1169	8	22	-14	-1.18%	1,161	31	47%	0	0	0%	5%	5%	3%	5	0	
		78	3	81	100%	0	0	0	2200) 16	2216	14	29	-15	-0.67%	2,238	28	46%	0	0	0%	4%	7%	5%	13	0	



District Health Assessment for Multiple District 49 through July 2021

•	WIERHATIONAL			Clu					Memb	ership				Member	Strength		Cancellat	tion	Rep	orts	Finance	Le	eadershi	ip		
	Status/ strict Number ame of Months in Status *		Clubs in Status Quo	Clubs Cl in Fir	itatus New luo Club ubs nancial ension		Net		Members	Current Total Members Count		YTD (inclu Drop Active	rowth N udes e and	YTD NetGrowth% (includes Active and Status Quo)	Months Ago	Member	% of Clubs with less than 20 members	Cancelle Club	d Lost Due to	% of Clubs Cancelled for Non-Financia I	% No MMR in 3 Months	% No Officer Report in 12 months	% of Clubs with balance 90+ days	Number of Zone Chairs Recorded	Number of Region Chairs Recorde	Officers Vacancies
49	A T(24)	30	3	33 10	0%	0 0	0	1000	96	1096	11	20	-9	-0.81%	1,174	33	27%	0	0	0%	27%	15%	12%	5	0 G	MT,GST
49	в Т(24)	19	1	20 10	0%	0 0	0	603	28	631	2	1	1	0.16%	621	32	0%	0	0	0%	20%	5%	5%	5	0	
		49	4	53 10	0%	0 0	0	1603	3 124	1727	13	21	-8	-0.46%	1,795	35	17%	0	0	0%	25%	11%	9%	10	0	



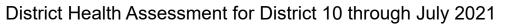
District Health Assessment for Multiple District 51 through July 2021

The state of the s	FRIATIONAL				Clubs							Memb	ership				Member	Strength		Cancella	tion	Re	ports	Finance	Le	adership
	Status/ ict Number ne of Months in Status *	Active Clubs	Clubs in Status Quo		% Status Quo Clubs in Financia Suspensior	Clubs	Cancelled Clubs	Net	Current (Members N In Active II Clubs		Current Total Members Count		Ne YTD (ir Drop Ac	ncludes tive and	YTD NetGrowth% (includes Active and Status Quo)	Months Ago	Member	% of Clubs with less than 20 members	Cancelle Club	d Lost Due to	% of Clubs Cancelled for Non-Financia I	% No MMR in 3 Months	% No Officer Report in 12 months	% of Clubs with balance 90+ days	Number of Zone Chairs Recorded	Number District of Officers Region Vacancies Chairs ** Recorded
51 O		45	0	45	0%	0	0	0	1604	0	1604	6	15	-9	-0.56%	1,507	36	20%	0	0	0%	2%	2%	7%	9	4
51 E	T(24)	29	2	31	100%	0	0	0	643	25	668	5	2	3	0.45%	668	22	55%	0	0	0%	6%	19%	23%	6	1
51 C	T(24)	28	0	28	0%	0	0	0	835	0	835	0	5	-5	-0.60%	827	30	36%	0	0	0%	4%	0%	0%	6	1
		102	2	104	100%	0	0	0	3082	25	3107	11	22	-11	-0.35%	3,002	30	35%	0	0	0%	4%	7%	10%	21	6

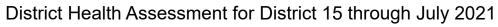


District Health Assessment for Multiple District 60 through July 2021

MTERNATIONAL	Clubs										Memb	ership				Member	Strength		Cancella	tion	Rep	oorts	Finance	Le	eadership	
Status/ District Number Name of Months in Status *	Active Clubs	Clubs in Status Quo		% Status Quo Clubs in Financia Suspensior	Clubs		Net	Current Members In Active Clubs	Members	Current Total Members Count		YTD (incl Drop Activ	rowth I udes e and	YTD NetGrowth% (includes Active and Status Quo)	Months Ago	Member	% of Clubs with less than 20 members	Cancelle Club	d Lost Due to	% of Clubs Cancelled for Non-Financia I	% No MMR in 3 Months	% No Officer Report in 12 months	% of Clubs with balance 90+ days	Number of Zone Chairs Recorded		District Officers /acancies
60 A	55	3	58	67%	0	0	0	1573	40	1613	5	10	-5	-0.31%	1,557	29	21%	0	0	0%	7%	7%	12%	9	4	
60 B	60	0	60	0%	0	0	0	1982	0	1982	17	11	6	0.30%	1,837	33	12%	0	0	0%	2%	0%	12%	11	4	
	115	3	118	67%	0	0	0	3555	40	3595	22	21	1	0.03%	3,394	31	16%	0	0	0%	4%	3%	12%	20	8	



WERNATION IN			Clubs							Mem	bership			Member	r Strength	1	Cancella	ntion	Rej	ports	Finance	Le	eadership	
Status/ District Number Name of Months	Active Clubs	Clubs in Status	Total % Status Clubs Quo Clubs	New Clubs		Net	Current Members I	Members	Current Total Members	YTD	YTD NetGrow YTD (include	YTD oth NetGrowth es (includes		2 Member	% of Clubs with less	Average Cancelle Club		% of Clubs Cancelled for	% No MMR in	% No Officer Report in	% of Clubs with balance	Number of Zone	Number Distri of Office Region Vacano	ers
in Status *		Quo	in Financia Suspensio			Gain/ Loss		Quo Clubs	Count		Drop Active a	`	l Ago	Per Club	than 20 members	Age		Non-Financia I	3 Months	12 months	90+ days	Chairs Recorded	Chairs ** Recorded	
10	51	1	52 100%	0	0	0	1273	20	1293	20	22	-2 -0.15%	1,351	25	42%	0	0	0%	31%	4%	6%	10	5 2nd VDG	
	51	1	52 100%	0	0	0	1273	20	1293	20	22	-2 -0.15%	1,351	25	42%	0	0	0%	31%	4%	6%	10	5	

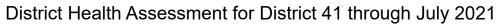


	MTERNATIONAL			Clubs							Mem	bership			Member	r Strength		Cancella	tion	Rep	orts	Finance	Le	eadership	o
	Status/ District Number Name of Months in Status *	Active Clubs	Clubs in Status Quo	Total % Status Clubs Quo Clubs in Financia Suspension	Clubs		Net	Current Members N In Active II Clubs		Current Total Members Count	YTD Add	YTD (include Drop Active a		Months I Ago	2 Member	% of Clubs with less than 20 members	Cancelle Club	ed Lost Due to	% of Clubs Cancelled for Non-Financia I	% No MMR in 3 Months	% No Officer Report in 12 months	% of Clubs with balance 90+ days	Number of Zone Chairs Recorded	of	District Officers Vacancies **
1	5 T(24)	39	1	40 100%	0	0	0	917	10	927	5	4	1 0.11%	975	24	65%	0	0	0%	43%	45%	5%	0	0 2nd VD ,G\$	G,GLT,GMT
		39	1	40 100%	0	0	0	917	10	927	5	4	1 0.11%	975	24	65%	0	0	0%	43%	45%	5%	0	0	

District Health As

District Health Assessment for District 37 through July 2021

WIERWATION	Clubs										Meml	pership			Member	r Strength		Cancella	tion	Re	oorts	Finance	Le	eadership	
District N Name of	Active Clubs	Clubs in Status Quo	Clubs		Clubs		Net		Members			YTD (included) Drop Active	wth NetGrowth	Months d Ago	2 Member	% of Clubs with less than 20 members	Cancelle Club	d Lost Due to	% of Clubs Cancelled for Non-Financia I	% No MMR in 3 Months	% No Officer Report in 12 months	% of Clubs with balance 90+ days	Number of Zone Chairs Recorded	Region Vac Chairs	fficers
37	65	0	65	0%	0	1	-1	1598	0	1598	10	11	-1 -0.06%	1,624	25	45%	2	0	100%	31%	25%	2%	12	4	
	65	0	65	0%	0	1	-1	1598	0	1598	10	11	-1 -0.06%	1,624	25	45%	2	0	100%	31%	25%	2%	12	4	



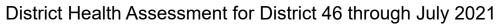
MERMATIONAL			(Clubs							Mem	bership				Member	Strength	1	Cancella	ition	Re	ports	Finance	Le	eadership
Status/ District Number Name of Months in Status *	Active Clubs	Clubs in Status Quo	Clubs	% Status Quo Clubs I Financial uspension	Clubs	Cancelled Clubs	Net	Members	Current Members In Status Quo Clubs	Current Total Members Count	YTD Add	YTD (i Drop Ad	ncludes ctive and	YTD NetGrowth% (includes Active and Status Quo)	Months Ago	Member	% of Clubs with less than 20 members	Cancelle Club Age	ed Lost Due to	% of Clubs Cancelled for Non-Financia I	% No MMR in 3 Months	% No Officer Report in 12 months	% of Clubs with balance 90+ days	Number of Zone Chairs Recorded	Number District of Officers Region Vacancies Chairs ** Recorded
41	72	0	72	0%	0	0	0	1937	0	1937	7	10	-3	-0.15%	2,012	27	40%	0	0	0%	24%	25%	0%	5	0
	72	0	72	0%	0	0	0	1937	, 0	1937	7	10	-3	-0.15%	2,012	27	40%	0	0	0%	24%	25%	0%	5	0

District Health Assessment for District 42 through July 2021

	CATERNATION IN				Clubs							Mem	bership			Member	Strength		Cancella	tion	Rej	oorts	Finance	L(eadersh	ip
	Status/ istrict Number Name of Months in Status *	Active Clubs	Clubs in Status Quo	Clubs	% Status Quo Clubs n Financia Suspensior	Clubs I	Clubs	Net		Members			YTD (include Drop Active at		6 Count 12 Months Ago				ed Lost Due to	% of Clubs Cancelled for Non-Financia I	MMR in	% No Officer Report in 12 months	% of Clubs with balance 90+ days	Number of Zone Chairs Recorded	of Regior Chairs	
42	2 T(24)	27	0	27	0%	0	0	0	1037	0	1037	4	5	-1 -0.10%	1,095	38	30%	0	0	0%	11%	0%	0%	2	2 9	вмт
		27	0	27	0%	0	0	0	1037	0	1037	4	5	-1 -0.10%	1,095	38	30%	0	0	0%	11%	0%	0%	2	2	



1	MTERNATIONAL				Clubs							Meml	pership			Member	Strength	1	Cancella	tion	Rej	oorts	Finance	Le	eadership	_
	Status/ trict Number me of Months in Status *	Active Clubs	Clubs in Status Quo	Clubs	% Status Quo Clubs in Financial Suspensior	Clubs		Net	Current Members I In Active I Clubs	/lembers	Total		YTD (include Drop Active a	YTD with NetGrowth% es (includes nd Active and uo) Status Quo	Months Ago	Member Count	% of Clubs with less than 20 members	Cancelle Club	ed Lost Due to	% of Clubs Cancelled for Non-Financia I	% No MMR in 3 Months	% No Officer Report in 12 months	% of Clubs with balance 90+ days	Number of Zone Chairs Recorded	Number District of Officers Region Vacancie Chairs ** Recorded	s
45	T(24)	32	0	32	0%	0	0	0	1010	0	1010	7	11	-4 -0.39%	1,034	32	31%	0	0	0%	16%	13%	0%	0	0	_
		32	0	32	0%	0	0	0	1010	0	1010	7	11	-4 -0.39%	1,034	32	31%	0	0	0%	16%	13%	0%	0	0	_



1	TERNATIONAL				Clubs							Mem	bership			Membei	Strength	1	Cancella	ition	Re	ports	Finance	Le	eadership	_
	Status/ rict Number ne of Months in Status *	Active Clubs	Clubs in Status Quo	Clubs	% Status Quo Clubs in Financia Suspensior	Clubs	Cancelled Clubs	Net	Current (Members M In Active Ir Clubs	lembers	Total	YTD Add	YTD (includ Drop Active a	YTD with NetGrowth? es (includes and Active and auo) Status Quo	Months Ago	Member Count	% of Clubs with less than 20 members	Cancelle Club Age	ed Lost Due to	% of Clubs Cancelled for Non-Financia I	% No MMR in 3 Months	% No Officer Report in 12 months	% of Clubs with balance 90+ days	Number of Zone Chairs Recorded	Number District of Officers Region Vacancie Chairs ** Recorded	s
46	T(24)	42	0	42	0%	0	0	0	948	0	948	27	24	3 0.32%	956	23	50%	0	0	0%	17%	7%	5%	12	4	_
		42	0	42	0%	0	0	0	948	0	948	27	24	3 0.32%	956	23	50%	0	0	0%	17%	7%	5%	12	4	_



WERNATIONIS.			C	Clubs							Memb	bership				Member	Strength		Cancella	tion	Rep	ports	Finance	Le	eadership	_
Status/ District Number Name of Months in Status *	Active Clubs	Clubs in Status Quo	Clubs		Clubs	Clubs	Net	Current Members I In Active I Clubs	/lembers	Total		Neto YTD (inc Drop Acti	cludes ive and	YTD NetGrowth% (includes Active and Status Quo)	Count 12 Months Ago		with less	Cancelle Club Age	ed Lost Due to	% of Clubs Cancelled for Non-Financia I	% No MMR in 3 Months	% No Officer Report in 12 months	% of Clubs with balance 90+ days	Number of Zone Chairs Recorded	Number Distriction of Officer Region Vacanci Chairs ** Recorded	rs
50	56	2	58	100%	0	0	0	1508	19	1527	16	28	-12	-0.78%	1,497	27	41%	0	0	0%	10%	9%	5%	14	0	
	56	2	58	100%	0	0	0	1508	19	1527	16	28	-12	-0.78%	1,497	27	41%	0	0	0%	10%	9%	5%	14	0	



District Health Assessment for Multiple District 19 through July 2021

MIERI	ATIONAL				Clubs							Mem	bership				Membei	Strength		Cancella	tion	Re	ports	Finance	L	eaders	ship
	Status/ t Number of Months in Status *	Active Clubs	Clubs in Status Quo		% Status Quo Clubs in Financia Suspension	Clubs	Cancelled Clubs	Net	Members In Active Clubs		Current Total Members Count		Net YTD (in Drop Act	cludes tive and	YTD NetGrowth% (includes Active and Status Quo)	Months Ago	Average Member Count Per Club	% of Clubs with less than 20 members		ed Lost Due to	% of Clubs Cancelled for Non-Financia I	% No MMR in 3 Months	% No Officer Report in 12 months	% of Clubs with balance 90+ days	Number of Zone Chairs Recorded	Cha	Officers on Vacancies irs **
19 B	T(24)	30	0	30	0%	0	0	0	627	0	627	18	7	11	1.79%	668	21	53%	0	0	0%	10%	3%	3%	6	0	1st VDG,2nd VDG,GLT,GMT ,GST
19 C	T(13)	43	0	43	0%	0	0	0	1179	0	1179	18	16	2	0.17%	1,247	27	42%	0	0	0%	7%	2%	0%	6	0	GST
19 D	T(24)	15	0	15	0%	0	0	0	362	0	362	6	6	0	0.00%	353	24	40%	0	0	0%	7%	0%	0%	6	0	
19 E	T(16)	27	0	27	0%	0	0	0	744	0	744	3	15	-12	-1.59%	806	28	37%	0	0	0%	4%	4%	0%	7	0	1st VDG,2nd VDG
19 F	T(24)	44	0	44	0%	0	0	0	1064	0	1064	4	1	3	0.28%	1,135	24	48%	0	0	0%	23%	11%	2%	6	0	1st VDG,2nd VDG,GMT
19 G	T(15)	38	0	38	0%	0	1	-1	1186	0	1186	22	4	18	1.54%	1,221	31	45%	3	0	100%	5%	0%	0%	5	0	
19 H		20	0	20	0%	0	0	0	688	0	688	2	10	-8	-1.15%	745	34	25%	0	0	0%	0%	0%	0%	6	0	
19 I	T(24)	6	0	6	0%	0	0	0	203	0	203	0	4	-4	-1.93%	215	34	33%	0	0	0%	0%	0%	0%	0	0	2nd VDG
		223	0	223	0%	0	1	-1	6053	0	6053	73	63	10	0.17%	6,390	27	43%	3	0	100%	9%	4%	1%	42	0	



MERMATIONIS				Clubs							Mem	bership			Membei	Strength		Cancella	tion	Rej	oorts	Finance	L(eadership	,
Status/ District Number Name of Months in Status *	Active Clubs	Clubs in Status Quo		% Status Quo Clubs in Financia Suspensior	Clubs	Clubs	Net	Current Members In Active Clubs	Members	Total	YTD Add	YTD (include Drop Active a		Months I Ago	Member	% of Clubs with less than 20 members		ed Lost Due to	% of Clubs Cancelled for Non-Financia I	MMR in	% No Officer Report in 12 months	% of Clubs with balance 90+ days	Number of Zone Chairs Recorded	Number of Region Chairs Recorded	Officers Vacancies **
N 1	3	0	3	0%	0	0	0	174	0	174	0	0	0 0.00%	187	58	0%	0	0	0%	33%	0%	0%	11	0	
	3	0	3	0%	0	0	0	174	0	174	0	0	0 0.00%	187	58	0%	0	0	0%	33%	0%	0%	11	0	

^{* -} District Status: P - Provisional, T - Transitional.

^{** -} District Officers Vacancies: DG - District Governor, 1st VDG - First Vice District Governor, 2nd VDG - Second Vice District Governor.